



SL-BR AC Model Bridge Light Installation & Service Manual



Version No.	Description	Date	Author	Approved
1.0	Manual Launch	September 2015	D. Tomaszewicz	
1.1	Update: Contact details	January 2016	J. Dore	
1.2	Footer	January 2017	B. Gielen	
1.3	Alarm Relay Positions Described Graphically	March 2017	A. Dixon	M.Nicholson



Table of Contents

Introduction	Page 4
Technology	Page 4
SL-BR Bridge Light: AC Model	Page 5
Safety Information	Page 8
Unpacking, Installation, Wiring & Setup	Page 9
Maintenance & Servicing	Page 12
Trouble Shooting	Page 13
Sealite LED Light Warranty	Page 14



Introduction

Congratulations! By choosing to purchase a Sealite lantern you have become the owner of one of the most advanced LED marine lanterns in the world.

Sealite Pty Ltd has been manufacturing lanterns for over 25 years, and particular care has been taken to ensure your lantern gives years of service.

As a commitment to producing the highest quality products for our customers, Sealite has been independently certified as complying with the requirements of ISO9001:2008 quality management system.

Sealite lanterns comply with requirements of the US Coast Guard in 33 CFR part 66 for Private Aids To Navigation.

By taking a few moments to browse through this booklet, you will become familiar with the versatility of your lantern, and be able to maximise its operating function.

Technology

Sealite is the world's fastest growing manufacturer of marine aids to navigation. We employ leading mechanical, optical, hardware & software engineers to create innovative products to service the needs of our customers worldwide, and offer the widest range of solar-powered LED lanterns in the marketplace.

Electronics

Sealite employs leading in-house electronic engineers in the design and development of software and related circuitry. All individual electronic components are sourced directly by Sealite procurement staff ensuring that only the highest quality components are used in our products.

LED Technology

All marine lanterns use the latest advancements in LED (Light Emitting Diode) technology as a light source. The major advantage of LED's over traditional light sources is well established in that they typically have an operational life in excess of 100,000 hours, resulting in substantial savings to maintenance and servicing costs.

Precision Construction

Commitment to investing in the design and construction of injection-moulded parts including optic lenses, light bases and a range of other components ensures that all Sealite products are of a consistent & superior quality.

Optical Performance

Sealite manufactures a range of marine LED lenses moulded from multi-cavity dies. The company has superior in-house lens manufacturing capabilities to support outstanding optical performance.

Award-winning, Patented Technology

Several United States and Australian patent registrations are held on Sealite's range of innovative designs, with other regional patents pending in Canada, United Kingdom and Europe.



SL-BR Bridge Light AC Model


The SL-BR is an LED Bridge Light specifically designed to clearly mark bridges and structures extending over navigable waterways and is used extensively throughout the USA. The SL-BR has been designed to offer superior visibility with up to 4NM visible range, and operates in conjunction with existing power supplies.

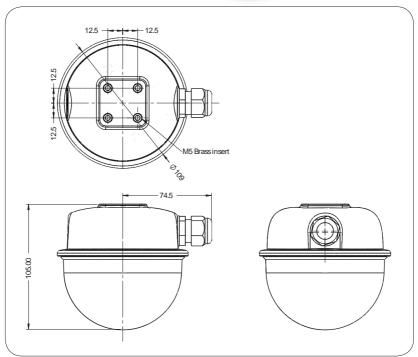
The light is available as a 180° sectored red model or 360° green model and comes fixed-on as standard. The fixtures are also available with a range of factory-set flash characteristics and sectoring requirements to suit local regulations.





SL-BR







SPECIFICATIONS**

SL-BR

Light Characteristics

Light Source Available Colours Visible Range (NM)

Horizontal Output (degrees) Vertical Divergence (degrees) Available Flash Characteristics LED Life Expectancy (hours)

Electrical Characteristics

Current Draw (mA) Circuit Protection Nominal Voltage (V)

Temperature Range

Physical Characteristics

Body Material Lens Material

Lens Diameter (mm/inches) Lens Design

Mounting Height (mm/inches)

Width (mm/inches) Mass (kg/lbs) Product Life Expectancy

Certifications

CE IALA

Quality Assurance Waterproof

Intellectual Property

Patents Trademarks Warranty * **Options Available** LED

Red, Green, other colours available on request

AT @ 0.74: 2 (nominal) AT @ 0.85: 2.3

360 or 180

Steady-on (standard). Other factory set flash patterns available on request

VDC Model: 40 @ 12 VDC

Integrated

VDC Model: 12-48 VDC VAC Model: 110-240 VAC

-40 to 80°C

LEXAN® Polycarbonate - UV-stabilised LEXAN® Polycarbonate - UV-stabilised

107 / 41/4 LED optic 50mm OD pole 105 / 4 109 / 41/4 1.2 / 25/8 Up to 12 years

EN61000-6-3:1997. EN61000-6-1:1997 Signal colours compliant to IALA E-200-1

ISO9001:2008 IP67

US Pat. No. 6,667,582. AU Pat. No. 778,918 SEALITE® is a registered trademark of Sealite Pty Ltd

3 vears

· Mounting assemblies

- Solar/battery systems
- · Light sectoring
- Additional cable
- · GPS Synchronisation (DC Model)
- GSM Montoring and Control System (DC Model)



- · Specifications subject to change or variation without notice
- * Subject to standard terms and conditions



Safety Information

- Install the light in compliance with the effective local electrical code(s).
- Mains power should always be disconnected when work is being done in close proximity to electrical fittings, and electrical work should only be done by a licensed electrician.
- Operate the light only within the indicated electrical ratings and product usage instructions.
- To ensure that the light and peripheral equipment function safely and correctly, use cable in compliance with the effective local electrical code.
- Do not stare at the LED or shine the LED into your eyes or those of another person.
- Do dispose of the product according to the local laws and regulations for your region, for example, at a recycling center that accepts electronic devices.



Unpacking, Installation, Wiring & Setup

Unpacking

Unpack all hardware and inspect for damage. If there is any damage, please contact your Sealite Office. Retain original packing material for possible future use in shipping.

Installation & Wiring

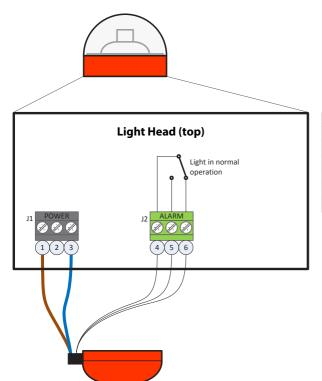
Before proceeding with installation or service, make sure the following conditions are met:

- Ensure the tower or mast is grounded (NO RF HAZARD)
- · Check the mast lighting circuit is not faulty
- · Ensure power lines are not 'live' (NO ELECTRICAL HAZARD)
- · Avoid touching live circuits!

NOTE:

- Make sure the mounting pole is vertically aligned to guarantee the required beam pattern of the bridge light
- Make sure the light's beam pattern is not disturbed by any nearby obstacles
- · Ensure the cable gland is tightly sealed around the cable





NO.	CONNECTOR	SIGNAL
1	110-240VAC	L1 - LINE
2	110-240VAC	Not Connected
3	110-240VAC	L2 - NEUT
4	ALARM	СОММ
5	ALARM	NO
6	ALARM	NC

Light head wiring diagram



ALARM RELAY OUTPUT

In normal operation the relay is energised

- Terminal contacts COMM and NC of the relay are electrically closed
- · Terminal contacts COMM and NO of the relay are electrically open

Whenever the LED is not lit due to a power failure and/or a LED failure, the relay will not be energised.

- Terminal contacts COMM and NO of the relay are electrically closed
- Terminal contacts COMM and NC of the relay are electrically open

Lantern State	Alarm Relay		
Power Off	COM connected to NO	COMM	mally Open
Lantern OK	COM connected to NC	COMM	mally Open
Lantern Alarm	COM connected to NO	COMM	rmally Open

The alarm relay comes configured as follows:

• Relay normal operation (default, as described above)

The following alarm relay configurations are available as a special order. These must be specified at the time of order:

- · Relay inverse operation (inverse functionality of the normal operation, used to conserve power)
- Relay disabled (in case the relay is not required, used to conserve power)

NOTE: The alarm relay is intended for low voltage (SELV) connection only.

NOT FOR MAINS CONNECTION



Maintenance & Servicing

Designed to be maintenance free the Bridge Lights require minimal attention, though the following maintenance and servicing information is provided to help ensure the life of your Avlite product.

· Occasional cleaning of the dome lens may be required using a cloth and warm soapy water.



Trouble Shooting

Problem	Remedy
Light will not activate.	 Ensure proper connectivity with power supply Ensure the mains power supply is active Cover the light sensor to force the light ON



Sealite LED Light Warranty V2.2

Activating the Warranty

Upon purchase, the Sealite Pty Ltd warranty must be activated for recognition of future claims. To do this you need to register on-line. Please complete the Online Registration Form at:

www.sealite.com

Sealite Pty Ltd will repair or replace your LED light in the event of electronic failure for a period of up to three years from the date of purchase, as per the terms & conditions below.

Sealite Pty Ltd will repair or replace any ancillary or accessory products in the event of failure for a period of up to one year from the date of purchase, as per the terms & conditions below.

The unit(s) must be returned to Sealite freight prepaid.

Warranty Terms

- Sealite Pty Ltd warrants that any Sealite marine products fitted with telemetry equipment including but not limited to AIS, GSM, GPS or RF ("Telemetry Products") will be free from defective materials and workmanship under normal and intended use, subject to the conditions hereinafter set forth, for a period of twelve (12) months from the date of purchase by the original purchaser.
- Sealite Pty Ltd warrants that any BargeSafe™ Series of LED barge light products ("BargeSafe™ Products") will be free from defective materials and workmanship under normal and intended use, subject to the conditions hereinafter set forth, for a period of twelve (12) months from the date of purchase by the original purchaser.
- 3. Sealite Pty Ltd warrants that any LED area lighting products ("Area Lighting Products") but not including sign lighting products will be free from defective materials and workmanship under normal and intended use, subject to the conditions hereinafter set forth, for a period of twelve (12) months from the date of purchase by the original purchaser.
- 4. Sealite Pty Ltd warrants that any ancillary products and accessories, not mentioned in other clauses in this section, will be free from defective materials and workmanship under normal and intended use, subject to the conditions hereinafter set forth, for a period of twelve (12) months from the date of purchase by the original purchaser.
- 5. Sealite Pty Ltd warrants that any LED sign lighting products ("Sign Lighting Products") will be free from defective materials and workmanship under normal and intended use, subject to the conditions hereinafter set forth, for a period of three (3) years from the date of purchase by the original purchaser.
- 6. Sealite Pty Ltd warrants that any Sealite marine lighting products other than the Telemetry Products, BargeSafe™ Products, and Area Lighting Products ("Sealite Products") will be free from defective materials and workmanship under normal and intended use, subject to the conditions hereinafter set forth, for a period of three (3) years from the date of purchase by the original purchaser.
- Sealite Pty Ltd will repair or replace, at Sealite's sole discretion, any Telemetry Products, BargeSafe™
 Products, Area Lighting Products or Sealite Products found to be defective in material and workmanship in
 the relevant warranty period so long as the Warranty Conditions (set out below) are satisfied.
- If any Telemetry Products, BargeSafe™ Products, Area Lighting Products or Sealite Products are fitted
 with a rechargeable battery, Sealite Pty Ltd warrants the battery will be free from defect for a period of one
 (1) year when used within original manufacturer's specifications and instructions.
- 9. Buoy products are covered by a separate 'Sealite Buoy Warranty'.

Warranty Conditions

This Warranty is subject to the following conditions and limitations;

- 1. The warranty is applicable to lanterns manufactured from 1/1/2009.
- 2. The warranty is void and inapplicable if:
 - a. the product has been used or handled other than in accordance with the instructions in the owner's manual and any other information or instructions provided to the customer by Sealite;
 - b. the product has been deliberately abused, or misused, damaged by accident or neglect or in being transported; or
 - c. the defect is due to the product being repaired or tampered with by anyone other than Sealite or



authorised Sealite repair personnel.

- The customer must give Sealite Pty Ltd notice of any defect with the product within 30 days of the customer becoming aware of the defect.
- 4. Rechargeable batteries have a limited number of charge cycles and may eventually need to be replaced. Typical battery replacement period is 3-4 years. Long term exposure to high temperatures will shorten the battery life. Batteries used or stored in a manner inconsistent with the manufacturer's specifications and instructions shall not be covered by this warranty.
- 5. No modifications to the original specifications determined by Sealite shall be made without written approval of Sealite Pty Ltd.
- 6. Sealite lights can be fitted with 3rd party power supplies and accessories but are covered by the 3rd party warranty terms and conditions.
- 7. The product must be packed and returned to Sealite Pty Ltd by the customer at his or her sole expense. Sealite Pty Ltd will pay return freight of its choice. A returned product must be accompanied by a written description of the defect and a photocopy of the original purchase receipt. This receipt must clearly list model and serial number, the date of purchase, the name and address of the purchaser and authorised dealer and the price paid by the purchaser. On receipt of the product, Sealite Pty Ltd will assess the product and advise the customer as to whether the claimed defect is covered by this warranty.
- Sealite Pty Ltd reserves the right to modify the design of any product without obligation to purchasers of
 previously manufactured products and to change the prices or specifications of any product without notice
 or obligation to any person.
- 9. Input voltage shall not exceed those recommended for the product.
- 10. Warranty does not cover damage caused by the incorrect replacement of battery in solar lantern models.
- 11. This warranty does not cover any damage or defect caused to any product as a result of water flooding or any other acts of nature.
- 12. There are no representations or warranties of any kind by Sealite or any other person who is an agent, employee, or other representative or affiliate of Sealite, express or implied, with respect to condition of performance of any product, their merchantability, or fitness for a particular purpose, or with respect to any other matter relating to any products.

Limitation of Liability

To the extent permitted by acts and regulations applicable in the country of manufacture, the liability of Sealite Pty Ltd under this Warranty will be, at the option of Sealite Pty Ltd, limited to either the replacement or repair of any defective product covered by this Warranty. Sealite will not be liable to Buyer for consequential damages resulting from any defect or deficiencies.

Limited to Original Purchaser

This Warranty is for the sole benefit of the original purchaser of the covered product and shall not extend to any subsequent purchaser of the product.

Miscellaneous

Apart from the specific warranties provided under this warranty, all other express or implied warranties relating to the above product is hereby excluded to the fullest extent allowable under law. The warranty does not extend to any lost profits, loss of good will or any indirect, incidental or consequential costs or damages or losses incurred by the purchaser as a result of any defect with the covered product.

Warrantor

Sealite Pty Ltd has authorised distribution in many countries of the world. In each country, the authorised importing distributor has accepted the responsibility for warranty of products sold by distributor. Warranty service should normally be obtained from the importing distributor from whom you purchased your product. In the event of service required beyond the capability of the importer, Sealite Pty Ltd will fulfil the conditions of the warranty. Such product must be returned at the owner's expense to the Sealite Pty Ltd factory, together with a photocopy of the bill of sale for that product, a detailed description of the problem, and any information necessary for return shipment.

Information in this manual is subject to change without notice and does not represent a commitment on the part of the vendor.

Sealite products are subject to certain Australian and worldwide patent applications.



Other Sealite Products Available



(1-19NM)



& Control Systems



Bridge & Barge Lights



Marine Buoys (up to 3mt in diameter)



Mooring Systems & Accessories





Sealite Pty Ltd Australia t: +61 (0)3 5977 6128 Sealite Asia Pte Ltd Singapore t: +65 6829 2243

Sealite United Kingdom Ltd t: +44 (0) 1502 588026

Sealite USA LLC USA t: +1 (603) 737 1311